AIPULNION®

DC/DC Converter 1/2 Brick ZBD350-48S28 Series





Typical Features

- Wide input voltage range 2:1
- High efficiency up to 91%
- Low no-load power consumption
- ◆Operating Temperature: -40°C to +105°C
- High isolation voltage, input-output 1500VDC, input-case 1500VDC

 Protection: Input under voltage, output over voltage, short circuit, over current, over temp

Standard 1/2 brick

Conform to CE standard

ZBD350-48S28 high efficiency 1/2 brick dc-dc converter, rated input voltage 48VDC, output 28V/350W, no minimum load, wide input 36-75VDC, regulated single output, high isolation insulation voltage, allowing operating temperature up to 85 °C, with input under-voltage protection, output over-current, over-voltage, over-temperature, short-circuit protection, remote control and remote compensation, output voltage regulation and other functions.

Typical Product List							
Part no	Input voltage range (VDC)	Output power (W)	Output voltage (VDC)	Output current (A)	Ripple & Noise (mV)	Full load efficiency(%) Min/Typ.	Note
ZBD350-48S28C				10.7	280	89/91	Standard positive logic
ZBD350-48S28N	20.75		20				Standard negative logic
ZBD350-48S28C-H	36-75	350	28				Heatsink positive logic
ZBD350-48S28N-H							Heatsink negative logic

Input Specification					
Item	Operating conditions	Min.	Тур.	Max.	Unit
Max input current	36V input voltage, full load output			11	А
No load input current	Rated input voltage			20	mA
Input surge voltage (1sec. max.)	Inputs above this range may cause permanent damage	-0.7		100	
Start up voltage				36	
Input under voltage protection	No-load test, full-load test will have over current protection in advance			34 VDC	
	Positive logic: CNT is suspended or connected to 3.5-15V to tur	n on, conne	cted to 0-1.2	V to turn off	Reference
Control Pin(CNT)	Negative logic: CNT is suspended or connected to 3.5-15V to turn off, connected to 0-1.2V to turn on				

Output Specification

 Guangzhou Aipu Electron Technology Co., Ltd
 Add: Building 4, HEDY Park, No.63, Punan Road, Huangpu Dist, Guangzhou, CN.

 Email: market@aipu-elec.com
 Tel: 86-20-84206763
 Fax: 86-20-84206762
 Hotline:400-889-8821
 Website: http://aipulnion-power.com/

 Guangzhou Aipu Electron Technology Co., Ltd reserves the copyright and right of final interpretation.
 Version: A/0
 Date: 2022-09-01
 Page 1 of 6

AIPULNION®

DC/DC Converter 1/2 Brick ZBD350-48S28 Series



Item	Working conditions	Min.	Тур.	Max.	Unit
Output Voltage Accuracy	Nominal input voltage, 0%-100% load		±1.0	±2	%
Line Regulation	Full load, input voltage from low to high		±0.1	±0.5	
Load Regulation	Nominal input voltage, 10%-100% load		±0.1	±0.5	
Transient recovery time			200	250	uS
Transient Response Deviation	25% load step change (step rate 1A/50uS)	-5		5	%
Temperature Drift Coefficient	Full load	-0.02		+0.02	%/℃
Ripple & Noise	20M bandwidth, external capacitor above 220uF		200	280	mVp-p
Output voltage adjustment (TRIM)		-10		+10	%
Output voltage remote				105	%
compensation (Sense)					
Over temp protection	Maximum temperature of product metal substrate surface	105	115	125	°C
Output over voltage protection		125		150	%
Output over current protection		11		17	А
Output short circuit protection		Hiccup, continuous, self-recovery			

General Specification						
Item	Operating c	Operating conditions		Тур.	Max.	Unit
	I/P-O/P	Test 1min, leakage current < 3mA	1500			VDC
Isolation Voltage	I/P-Case	Test 1min, leakage current < 3mA	1500			VDC
	O/P-Case	Test 1min, leakage current < 3mA	500			VDC
Insulation resistance	I/P-O/P	Insulation voltage 500VDC	100			MΩ
Switching frequency				250		KHz
MTBF			150			K hours

Environmental characteristics					
Item	Operating conditions	Min.	Тур.	Max.	Unit
Operating Temperature	See temperature derating curve	-40		+105	°C
Storage Humidity	No condensing	5		95	%RH
Storage Temperature		-40		+125	
Soldering resistance of pins	The solder joint is 1.5mm away from the shell, and the			+350	°C
	soldering time< 1.5S				
Cooling requirements		EN60068-2-1			
Dry heat requirement		EN60068-2-2			
Damp heat requirement		EN60068-2-30			
Shock and vibration		IEC/EN 61373 Body 1 Class B			

EMC Ch	EMC Characteristics(EN50155)				
	CE	EN50121-3-2	150kHz-500kHz 79dBuV		
		EN55016-2-1	500kHz-30MHz 73dBuV		
EMI	EMI RE	EN50121-3-2	30MHz-230MHz 40dBuV/m at 10m		
		EN55016-2-1	230MHz-1GHz 47dBuV/m at 10m		
	ESD	EN50121-3-2	Contact ±6KV/Air ±8KV	perf. Criteria A	
EMS	RS	EN50121-3-2	10V/m	perf. Criteria A	
	EFT	EN50121-3-2	±2kV 5/50ns 5kHz	perf. Criteria A	

 Guangzhou Aipu Electron Technology Co., Ltd
 Add: Building 4, HEDY Park, No.63, Punan Road, Huangpu Dist, Guangzhou, CN.

 Email: market@aipu-elec.com
 Tel: 86-20-84206763
 Fax: 86-20-84206762
 Hotline:400-889-8821
 Website: http://aipulnion-power.com/

 Guangzhou Aipu Electron Technology Co., Ltd reserves the copyright and right of final interpretation.
 Version: A/0
 Date: 2022-09-01
 Page 2 of 6

AIPULNION®

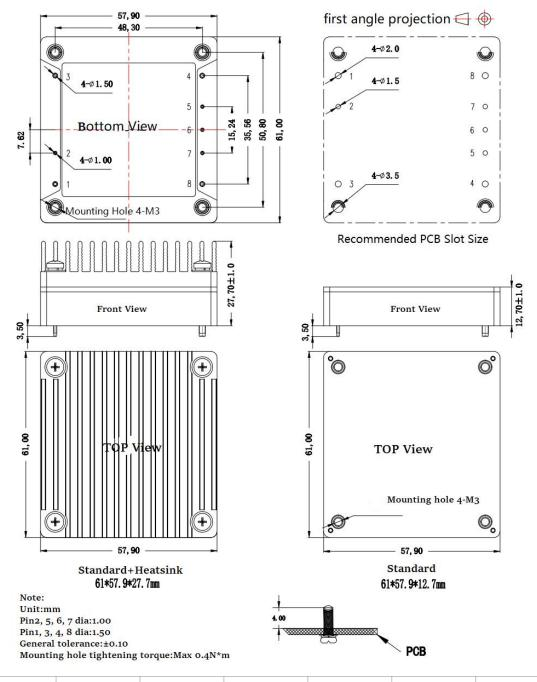
DC/DC Converter 1/2 Brick ZBD350-48S28 Series



Surge	EN50121-3-2	line to line \pm 1KV (42 Ω , 0.5 μ F)	perf. Criteria A
CE	EN50121-3-2	0.15MHz-80MHz 10 Vr.m.s	perf. Criteria A

Physical Characteristics			
Case Materials	Metal bottom shell + black flame retardant material shell (UL94-V0)		
Heat sink	Dimension 61*57.9*15mm, weight 65g, aluminum alloy, anodized black		
Cooling method H	Conduction cooling or forced air cooling		
Product Weight	Standard 120g, with heatsink 188g		

Dimension and Pin-Out



	1	2	3	4	5	6	7	8
Pin-out	Vin+	CNT	Vin-	Vout-	-S	TRIM	+S	Vout+

 Guangzhou Aipu Electron Technology Co., Ltd
 Add: Building 4, HEDY Park, No.63, Punan Road, Huangpu Dist, Guangzhou, CN.

 Email: market@aipu-elec.com
 Tel: 86-20-84206763
 Fax: 86-20-84206762
 Hotline:400-889-8821
 Website: http://aipulnion-power.com/

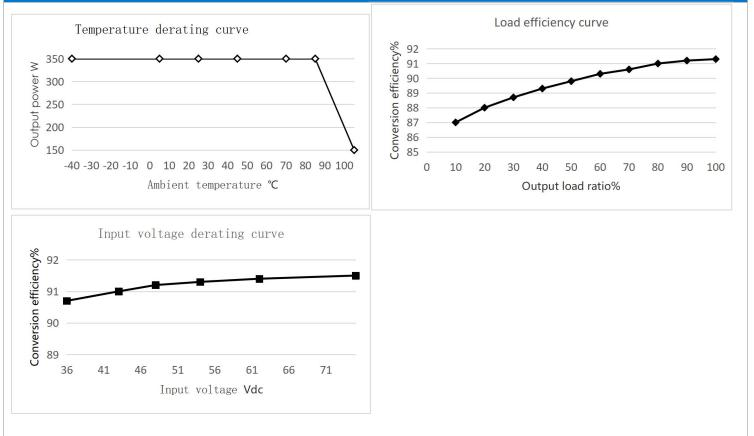
 Guangzhou Aipu Electron Technology Co., Ltd reserves the copyright and right of final interpretation.
 Version: A/0
 Date: 2022-09-01
 Page 3 of 6

AIPULNION

DC/DC Converter 1/2 Brick ZBD350-48S28 Series

CE RoHS 🏟 🏈

Product Characteristic Curve



Note:

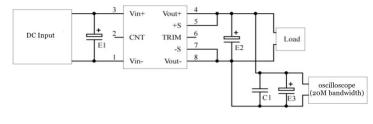
1. Both the temperature derating curve and the efficiency curve are tested with typical values;

2. The temperature derating curve is tested according to our laboratory test conditions. If the actual environmental conditions used by customers are inconsistent, it is necessary to ensure that the temperature of the aluminum casing of the product does not exceed 105 °C, and it can be used within any rated load range.

Design Reference

1.Ripple& Noise

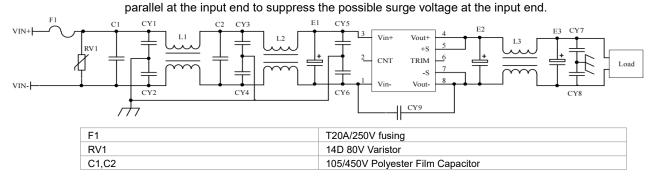
All DC/DC converters of this series are tested according to the test circuit recommended in the following figure before leaving the factory.



^{capacitor} value Output voltage	E1 (µF)	E2 (µF)	C1(µF)	E3 (µF)	
3.3VDC		1000			
5VDC		680			
12VDC	100				
		220	1	10	
48VDC					
	68	68			
110VDC	00	00			

2. Recommended application circuit

If customer does not use the circuit recommended by our company, please be sure to connect an electrolytic capacitor of at least 220 µF in



Guangzhou Aipu Electron Technology Co., LtdAdd: Building 4, HEDY Park, No.63, Punan Road, Huangpu Dist, Guangzhou, CN.Email: market@aipu-elec.comTel: 86-20-84206763Fax: 86-20-84206762Hotline:400-889-8821Website: http://aipulnion-power.com/Guangzhou Aipu Electron Technology Co., Ltd reserves the copyright and right of final interpretation.Version: A/0Date: 2022-09-01Page 4 of 6

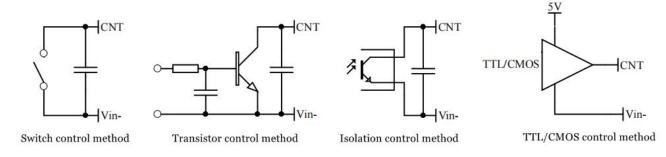


DC/DC Converter 1/2 Brick ZBD350-48S28 Series

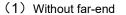


CY1,CY2,CY3,CY4,CY5,CY6 472/250Vac safety Y2 capacitor				
CY7,CY8	103/2KV Ceramic Capacitor			
CY9	Y9 471/250Vac safety Y2 capacitor			
E1	220µF/100V Electrolytic Capacitor			
E2, E3	220µF/35V Electrolytic Capacitor			
L1,L2	inductance is greater than 5mH, and the over current 15A temperature rise is less than 25 $^\circ\!{\rm C}$			
L3	inductance is greater than 0.2mH, and the over current 13A temperature rise is less than 25 °C			

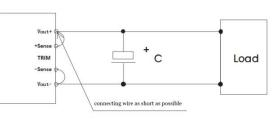
3. Remote control terminal (CNT) control method application recommendation



4. Sense usage and precautions



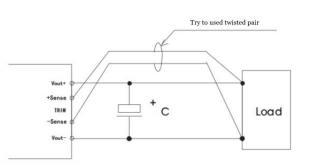
compensation:



Precautions:

- 1. Do not use remote compensation, make sure Vout+ and Sense+, Vout- and Sense- are short-circuited;
- 2. The connection between Vout+ and Sense+, Vout- and Sense- should be as short as possible and close to the pins, otherwise the module may become unstable.

compensation



Precautions:

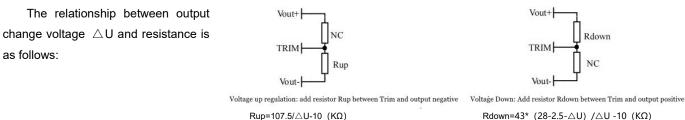
1. When the long-end compensation lead is used, the output voltage may be unstable;

2. If remote compensation is used, please use twisted pair or shielded wire, and keep the lead wire as short as possible;

3. Please use wide PCB leads or thick wires between the power module and the load, and keep the line voltage drop below 0.3V to ensure that the power output voltage remains within the specified range;

4. The impedance of the leads may cause the output voltage to oscillate or have larger ripples. Please verify it before use.

5. Use of TRIM and calculation of TRIM resistance



6. This product does not support the use of direct parallel connection to increase the power. If you need to

 Guangzhou Aipu Electron Technology Co., Ltd
 Add: Building 4, HEDY Park, No.63, Punan Road, Huangpu Dist, Guangzhou, CN.

 Email: market@aipu-elec.com
 Tel: 86-20-84206763
 Fax: 86-20-84206762
 Hotline:400-889-8821
 Website: http://aipulnion-power.com/

 Guangzhou Aipu Electron Technology Co., Ltd reserves the copyright and right of final interpretation.
 Version: A/0
 Date: 2022-09-01
 Page 5 of 6



use it in parallel, please consult our technical staff.

Others

1 The warranty period of this product is two years. During the normal damage, it will be repaired free of charge. Damages caused by errors in the use method or manufacturing technology, a paid service is provided.

2. Our company can provide product customization and matching filter modules. For details, please contact our technical staff directly.

 Guangzhou Aipu Electron Technology Co., Ltd
 Add: Building 4, HEDY Park, No.63, Punan Road, Huangpu Dist, Guangzhou, CN.

 Email: market@aipu-elec.com
 Tel: 86-20-84206763
 Fax: 86-20-84206762
 Hotline:400-889-8821
 Website: http://aipulnion-power.com/

 Guangzhou Aipu Electron Technology Co., Ltd reserves the copyright and right of final interpretation.
 Version: A/0
 Date: 2022-09-01
 Page 6 of 6