# AIPULNION®

## DC/DC Converter 1/2 Brick ZBD300-110S24TSeries





## **Typical Features**

- Wide input voltage range 4:1
- High efficiency up to 90%
- Low no-load power consumption
- ◆Operating Temperature: -40°C to +105°C
- High isolation voltage, input-output 3000VAC, input-case 2100VAC

 Protection: Input under voltage, output over voltage, short circuit, over current, over temp

Standard 1/2 brick

Conform to CE standard

**ZBD300-110S24T** high efficiency 1/2 brick dc-dc converter, rated input voltage 110VDC, output 24V/300W, no minimum load, wide input 43-160VDC, regulated single output, high isolation insulation voltage, allowing operating temperature up to 105 °C, with input under-voltage protection, output over-current, over-voltage, over-temperature, short-circuit protection, remote control and remote compensation, output voltage regulation and other functions.Coforming to **EN50155** railway standards,widely used in railway system and its associated equipment.

<b>Typical Product List</b>								
Part no	Input voltage range (VDC)	Output power (W)	Output voltage (VDC)	Output current (A)	Ripple & Noise (m <sup>1</sup>	effi	full load ciency(%) /lin/Typ.	Note
ZBD300-110S24TC	43-160	300	24	12.5				Standard positive logic
ZBD300-110S24TN					240		88/90	Standard negative logic
ZBD300-110S24TC-H					240		86/90	Heatsink positive logic
ZBD300-110S24TN-H								Heatsink negative logic
Note: under 66V input, the outpu	t power derates lir	hearly; 43V input	, maxi output pow	ver is 200W				
Item	Operating conditions Min. Typ. Max.				Unit			
Max input current	43V input voltage, full load output					6	А	
No load input current	Rated input vo	oltage					10	mA
nput surge voltage (1sec. max.)	Inputs above t	Inputs above this range may cause permanent damage -0.7 185				185		
Start up voltage		43						
Input under voltage protection	No-load test, full-load test will have over current protection in advance 42				VDC			
	Positive logic: CNT is suspended or connected to 3.5-15V to turn on, connected to 0-1.2V to turn off							Reference
Control Pin(CNT)	Negative logic: CNT is suspended or connected to 3.5-15V to turn off, connected to 0-1.2V to turn on						voltage-VIN	

 Guangzhou Aipu Electron Technology Co., Ltd
 Add: Building 4, HEDY Park, No.63, Punan Road, Huangpu Dist, Guangzhou, CN.

 Email: market@aipu-elec.com
 Tel: 86-20-84206763
 Fax: 86-20-84206762
 Hotline:400-889-8821
 Website: http://aipulnion-power.com/

 Guangzhou Aipu Electron Technology Co., Ltd reserves the copyright and right of final interpretation.
 Version: A/0
 Date: 2022-09-01
 Page 1 of 6

# AIPULNION®



Output Specification					
Item	Working conditions	Min.	Тур.	Max.	Unit
Output Voltage Accuracy	Nominal input voltage, 0%-100% load		±0.5	±1.0	%
Line Regulation	Full load, input voltage from low to high		±0.1	±0.5	
Load Regulation	Nominal input voltage, 10%-100% load		±0.1	±0.5	
Transient recovery time	05% ( )		200	250	uS
Transient Response Deviation	25% load step change (step rate 1A/50uS)			5	%
Temperature Drift Coefficient	Full load	-0.02		+0.02	<b>%/</b> °C
Ripple & Noise	20M bandwidth, external capacitor above 220uF		200	240	mVp-p
Output voltage adjustment (TRIM)		-20		+10	%
Output voltage remote compensation				105	%
(Sense)					
Over temp protection	Maximum temperature of product metal substrate surface	105	115	125	°C
Output over voltage protection		125		150	%
Output over current protection		13		20	А
Output short circuit protection		Hiccup, continuous, self-recovery			

General Specification						
Item	Operating c	Operating conditions		Тур.	Max.	Unit
Isolation Voltage	I/P-O/P	Test 1min, leakage current < 3mA	3000			VDC
	I/P-Case	Test 1min, leakage current < 3mA	2100			VDC
	O/P-Case	Test 1min, leakage current < 3mA	500			VDC
Insulation resistance	I/P-O/P	Insulation voltage 500VDC	100			MΩ
Switching frequency				250		KHz
MTBF			150			K hours

Environmental characteristics					
Item	Operating conditions	Min.	Тур.	Max.	Unit
Operating Temperature	See temperature derating curve	-40		+105	°C
Storage Humidity	No condensing	5		95	%RH
Storage Temperature		-40		+125	
Soldering resistance of pins	The solder joint is 1.5mm away from the shell, and the			+350	°C
	soldering time< 1.5S				
Cooling requirements		EN60068-2-1			
Dry heat requirement		EN60068-2-2			
Damp heat requirement EN60068-2-30					
Shock and vibration	IEC/EN 61373 Body 1 Class B				

EMC Characteristics(EN50155)				
	CE	EN50121-3-2	150kHz-500kHz 79dBuV	
EMI	EN55016-2-1	500kHz-30MHz 73dBuV		
	DE	EN50121-3-2	30MHz-230MHz 40dBuV/m at 10m	
RE	EN55016-2-1	230MHz-1GHz 47dBuV/m at 10m		

 Guangzhou Aipu Electron Technology Co., Ltd
 Add: Building 4, HEDY Park, No.63, Punan Road, Huangpu Dist, Guangzhou, CN.

 Email: market@aipu-elec.com
 Tel: 86-20-84206763
 Fax: 86-20-84206762
 Hotline:400-889-8821
 Website: http://aipulnion-power.com/

 Guangzhou Aipu Electron Technology Co., Ltd reserves the copyright and right of final interpretation.
 Version: A/0
 Date: 2022-09-01
 Page 2 of 6



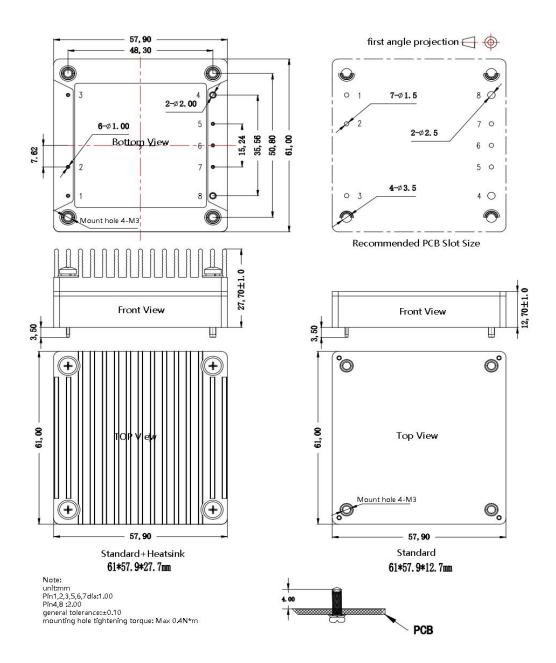
## DC/DC Converter 1/2 Brick ZBD300-110S24TSeries



	ESD	EN50121-3-2	Contact ±6KV/Air ±8KV	perf. Criteria A
	RS	EN50121-3-2	10V/m	perf. Criteria A
EMS	EFT	EN50121-3-2	±2kV 5/50ns 5kHz	perf. Criteria A
	Surge	EN50121-3-2	line to line $\pm 1KV$ (42 $\Omega$ , 0.5 $\mu$ F)	perf. Criteria A
	CE	EN50121-3-2	0.15MHz-80MHz 10 Vr.m.s	perf. Criteria A

Physical Characteristics			
Case Materials	Metal bottom shell + black flame retardant material shell (UL94-V0)		
Heat sink	Dimension 61*57.9*15mm, weight 65g, aluminum alloy, anodized black		
Cooling method H	Conduction cooling or forced air cooling		
Product Weight	Standard 120g, with heatsink 188g		

## **Dimension and Pin-Out**



 Guangzhou Aipu Electron Technology Co., Ltd
 Add: Building 4, HEDY Park, No.63, Punan Road, Huangpu Dist, Guangzhou, CN.

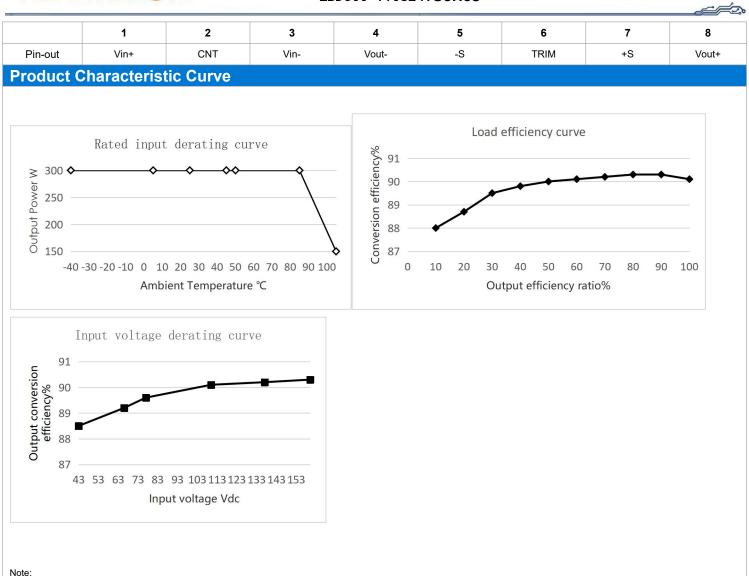
 Email: market@aipu-elec.com
 Tel: 86-20-84206763
 Fax: 86-20-84206762
 Hotline:400-889-8821
 Website: http://aipulnion-power.com/

 Guangzhou Aipu Electron Technology Co., Ltd reserves the copyright and right of final interpretation.
 Version: A/0
 Date: 2022-09-01
 Page 3 of 6

## AIPULNION

## DC/DC Converter 1/2 Brick ZBD300-110S24TSeries





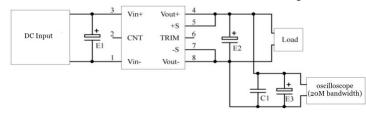
1. Both the temperature derating curve and the efficiency curve are tested with typical values;

2. The temperature derating curve is tested according to our laboratory test conditions. If the actual environmental conditions used by customers are inconsistent, it is necessary to ensure that the temperature of the aluminum casing of the product does not exceed 105°C, and it can be used within any rated load range.

#### **Design Reference**

#### 1.Ripple& Noise

All DC/DC converters of this series are tested according to the test circuit recommended in the following figure before leaving the factory.

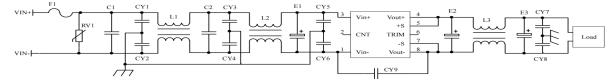


<sup>capacitor</sup> value Output voltage	E1 (µF)	E2 (µF)	C1(µF)	E3 (µF)
3.3VDC		1000		
5VDC		680		
12VDC	100			
		220	1	10
48VDC				
	68	68		
110VDC	00	00		

#### 2. Recommended application circuit

If customer does not use the circuit recommended by our company, please be sure to connect an electrolytic capacitor of at least 100 µF in

parallel at the input end to suppress the possible surge voltage at the input end.



Guangzhou Aipu Electron Technology Co., LtdAdd: Building 4, HEDY Park, No.63, Punan Road, Huangpu Dist, Guangzhou, CN.Email: market@aipu-elec.comTel: 86-20-84206763Fax: 86-20-84206762Hotline: 400-889-8821Website: http://aipulnion-power.com/Guangzhou Aipu Electron Technology Co., Ltd reserves the copyright and right of final interpretation.Version: A/0Date: 2022-09-01Page 4 of 6

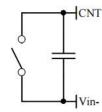


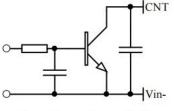
### DC/DC Converter 1/2 Brick ZBD300-110S24TSeries

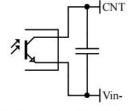


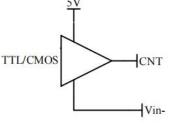
F1	T10A/250V fusing			
RV1	14D 180V Varistor			
C1,C2	105/450V Polyester Film Capacitor			
CY1,CY2,CY3,CY4,CY5,CY6	472/250Vac safety Y2 capacitor			
CY7,CY8	103/2KV Ceramic Capacitor			
CY9	471/250Vac safety Y2 capacitor			
E1	220µF/200V Electrolytic Capacitor			
E2, E3	220µF/35V Electrolytic Capacitor			
L1,L2	inductance is greater than 10mH, and the over current 6/ temperature rise is less than 25 $^\circ\!\!{\rm C}$			
L3	inductance is greater than 0.2mH, and the over current 15A temperature rise is less than 25 $^\circ\!{\rm C}$			

#### 3. Remote control terminal (CNT) control method application recommendation









Switch control method

Transistor control method

Isolation control method

TTL/CMOS control method

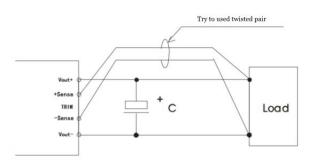
#### 4. Sense usage and precautions

(1) Without far-end +Sen Load TRIM -Sense ting wire as short as possible

Precautions:

compensation:

- 1. Do not use remote compensation, make sure Vout+ and Sense+, Vout- and Sense- are short-circuited;
- 2. The connection between Vout+ and Sense+, Vout- and Sense- should be as short as possible and close to the pins, otherwise the module may become unstable.
- (2)Using remote compensation



Precautions:

1. When the long-end compensation lead is used, the output voltage may be unstable;

2. If remote compensation is used, please use twisted pair or shielded wire, and keep the lead wire as short as possible;

3. Please use wide PCB leads or thick wires between the power module and the load, and keep the line voltage drop below 0.3V to ensure that the power output voltage remains within the specified range:

4. The impedance of the leads may cause the output voltage to oscillate or have larger ripples. Please verify it before use.

#### 5. Use of TRIM and calculation of TRIM resistance


Guangzhou Aipu Electron Technology Co., Ltd Add: Building 4, HEDY Park, No.63, Punan Road, Huangpu Dist, Guangzhou, CN. Tel: 86-20-84206763 Fax: 86-20-84206762 Hotline:400-889-8821 Email: market@aipu-elec.com Website: http://aipulnion-power.com/ Guangzhou Aipu Electron Technology Co., Ltd reserves the copyright and right of final interpretation. Version: A/0 Date: 2022-09-01 Page 5 of 6

## AIPULNION

## DC/DC Converter 1/2 Brick ZBD300-110S24TSeries



The relationship between output change voltage  $\triangle U$  and resistance is as follows:



6. This product does not support the use of direct parallel connection to increase the power. If you need to use it in parallel, please consult our technical staff.

#### Others

- 1 The warranty period of this product is two years. During the normal damage, it will be repaired free of charge. Damages caused by errors in the use method or manufacturing technology, a paid service is provided.
- 2. Our company can provide product customization and matching filter modules. For details, please contact our technical staff directly.